CLINICAL INDICATIONS

Reverso is a Class II device intended for the treatment of skin conditions requiring regeneration of the dermal matrix or resurfacing of the epidermis.



BEFORE / AFTER



Before







Before

Before







After 2 Treatments







After 1 Treatment



Before



After 3 Treatments

Before





APPROVED

REVERSO Deep Fractional RF System Specifications

Max Energy	Max Power	Frequency	Disposable Tips	Tip Area	Touch Panel (x2)
124 mJ/ pin	10W/ pin	460 KHz	Variable tips, 44/ 88/ 176 pins	~ 2 cm²	Touch screen, 10.4 inch + Touch panel on applicator

Technical Specifications

Electrical Rating: 100-240V 50/60 Hz, 100VA Dimensions: 13in x 13in x 13in (WxDxH)

Weight: Body 11 lb | Applicator 0.44 lb

ABOUT NYLO AESTHETICS

NYLO Aesthetics is a leading distributor of aesthetic medical devices, with a portfolio of products offering best-in-class clinical results and patient experiences. NYLO globally sources innovative, state-of-the-art technology for U.S. medical offices, including dermatologists, plastic surgeons, and cosmetic practitioners, as well as premier medi-spas, and luxury hotel and day spas. With a large showroom and training facility in New York City, and offices in key markets nationwide, NYLO offers an immersive, hands-on experience.



65 West 36th Street | 10th FL | New York, NY 10018 800-953-5150 | contactus@nyloaesthetics.com www.nyloaesthetics.com







t winner 2022

THE DEEP FRACTIONAL RF TECHNOLOGY

Reverso is an advanced, Deep Fractional RF device that enables effective skin regeneration and resurfacing. The device incorporates several innovative technological solutions intended to guarantee patient-tailored treatments and optimal clinical results. The objective of Deep Fractional RF technology is to cause controlled thermal destruction to the skin, whose healing process will result in skin rejuvenation and remodeling.

PHYSIOLOGICAL IMPACT

Reverso generates confined radio frequency currents that transmit to the skin through an array of tiny needles. When the electric energy penetrates the skin, it is converted into high heat energy. The high heat causes controlled thermal destruction in tiny spots on the skin, whose healing processes result in skin regeneration and resurfacing.

The physiological impact of Deep Fractional RF on the skin is two-fold:

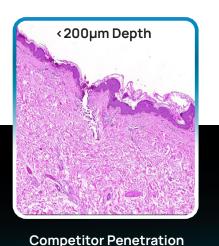
- Tissue ablation Tissue destruction by vaporization, through the pins' entry path into the skin. The natural healing processes of this local and controlled destruction will lead to tissue rejuvenation, all the way from the dermis to the stratum corneum.
- Protein coagulation alongside the ablative area, causing inflammation, whose healing processes trigger dermal regeneration.

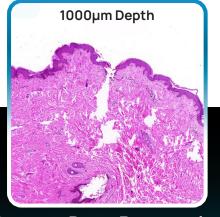
SKIN REGENERATION SEQUENCE

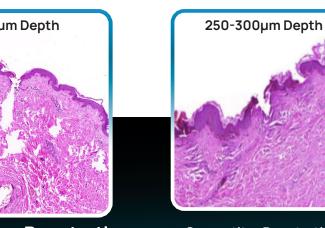
High heat energy along the entry path of the tiny pins into the skin (tissues reach temperature of ~100 °C) causes deep yet narrow ablation - destruction of skin tissues by vaporization. The tissue ablation creates tiny holes in the skin, from the stratum corneum to the dermis.

This ablation triggers two healing processes, both contributing to skin rejuvenation:

- Remodulation of the dermal matrix
- Epithelialization Formation of new epithelial tissues in the epidermis, up to the stratum









Reverso Deep Penetration

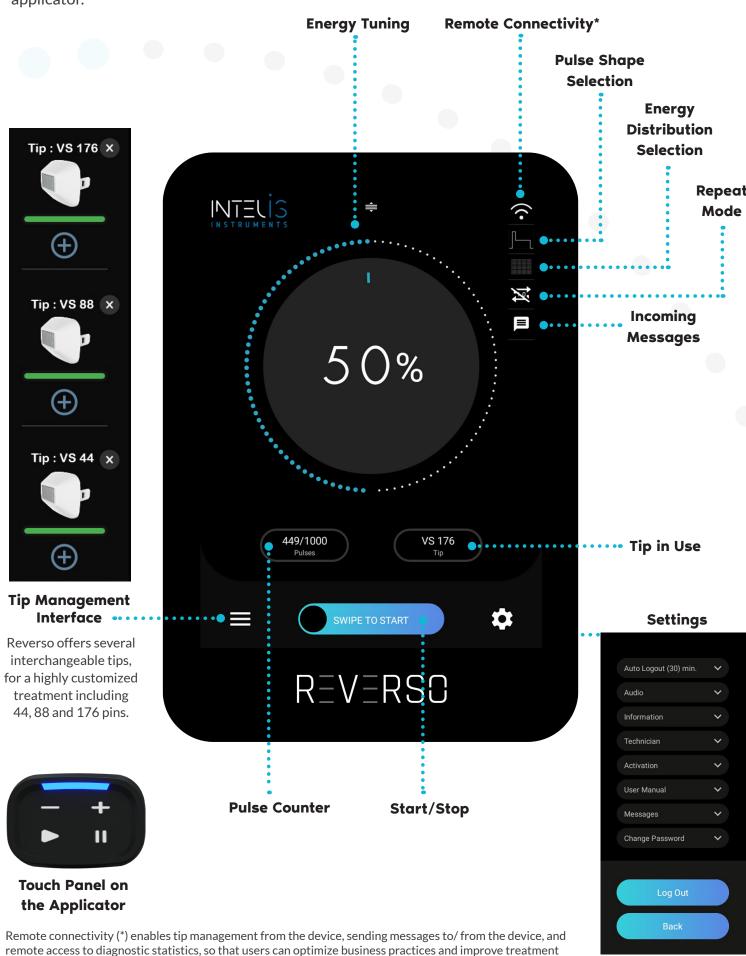
Competitor Penetration

efficiency.

Skin sections following treatment by Reverso clearly show deep and narrow ablation and smaller-scale coagulation, all attributed to the PSD unique technology (Images courtesy of Emek Medical Center, Israel).

USER INTERFACE

Reverso offers an advanced and intuitive user interface, designed to optimize both user experience and clinical results. The device is controlled by a main touch screen (10.4 inch), as well as a touch panel on the applicator.



TECHNOLOGICAL INNOVATION

SPEED

The Reverso tip emits electric pulses every second, and covers a work area of 194 mm2 per pulse. The combination of a large tip and short pulse intervals offers enhanced efficacy, and therefore a better treatment experience for users and patients alike.

- Completing treatment in minimal time
- Significantly reducing the inflicted pain

POWER

Reverso generates energy of up to 10 W per pin. This high power causes substantial (yet controlled) thermal destruction in patient skin, whose healing process results in significant skin regeneration.

DEPTH OF PENETRATION

Reverso Implements the Very Sharp Pin (VSP) technology. The needles on its tips have a sharp edge, at an angle of 15°, facilitating penetration to the dermis, up to a depth of 1 mm.

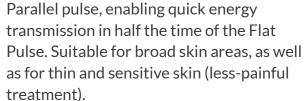
ENERGY DISTRIBUTION

Reverso optimizes energy delivery to the skin in a scanning mode, so that the RF energy is evenly distributed across the treated area. The uniform energy distribution significantly reduces the risk of post-inflammatory hyperpigmentation.

CUSTOMIZED TREATMENT

The Reverso treatment is is based on a variable pulse profile (VPP). The user friendly touch screen allows for the selection of the RF pulse shape based on a patient's skin condition. Treatments can be customized by by skin type, clinical indication and individual sensitivity.

FAST PULSE



FLAT PULSE

Constant energy throughout the pulse duration. Suitable for all skin types and skin conditions.

DOUBLE PULSE

Double pulse in varying power, for extra ablation and coagulation. Suitable for treatment of mature skin and for repairing scars.


SUPER PULSE



Peak-then-plateau pulse, for deeper ablation. Suitable for repairing scars (including post acne scars) and stretch marks, as well as for massive tissue remodeling in mature skin.

Energy Delivery Patterns - Impact on the Skin


Full Grid



100% of the pins are active This pattern generates maximum ablation spots in the treatment area. Intended for rejuvenation of mature skin.

Partial Grid

50% of the pins are active This energy delivery pattern is most suitable for resurfacing younger skin and for shrinking enlarged pores.



50% of the pins are active This pattern is specifically intended for skin tightening in a pre-defined direction.